#### **Key Features:**

- High-Level, Three-Way Design
- VBS Capable
- EVX-180B 18" Slot-Loaded Low-Frequency Driver
- ND12A 12" Neodymium Mid-Bass Driver (60° x 40° Coverage)
- Coaxially-Mounted ND6-16 3" Diaphragm HF Compression Driver
- Fully Rotatable HF Section for Vertical or Horizontal Suspension
- Ring-Mode Decoupling / RMD™
- Built-In L-Track Rigging
- Available in Black or White
- Dimensions Identical to Xi-1191 and Xi-2181 Subwoofers, Footprint Identical to Xi-2153

#### **General Description:**

The Electro-Voice® Xi-1183A/64F is a full-bandwidth, threeway, triamp system is designed for medium- to long-throw applications. The orientation of LF section and the midbass horn create a two-element line array that extends vertical pattern control to below 350 Hz. Using VBS (Vertical Beam Shaping) technology this benefit can be increased by another 20° to 40° of pattern control above 300 Hz. VBS uses filters to overlap the LF section bandpass with midbass bandpass. By carefully phase matching the acoustic response in the overlap region the vertical pattern control is dramatically improved as seen in the graphs on Page 2. Frequency response on-axis is unaffected, while gain before feedback is increased by 10 to 15 dB for microphones located under the loudspeaker. Its high-frequency horn/driver section is rotatable to provide proper coverage for vertical or horizontal system installations. The low-frequency section is powered by an 18-inch driver (EVX-180B) in a slot-loaded, closed box configuration suitable for moderately high sound pressure levels. When very high levels are desired we suggest augmenting with the Xi-1191A. For maximum lowfrequency performance, combine in a four-way configuration. The ND12A 12-inch, application-specific mid-bass driver features RMD™ and a 60° x 40° horn. The ND6-16 highfrequency driver/horn combination is fully "shrouded" to preserve midbass wave-front detail.



#### **Technical Specifications:**

Freq. Response <sup>1</sup> (-3 dB):	55 Hz - 17 kHz
Freq. Range <sup>1</sup> (-10 dB):	46 Hz - 19 kHz
Max Calculated SPL <sup>2</sup> :	138 dB
Coverage:	60° x 40° (Rotatable)
LF Power Handling:	600W Continuous, 2400W Peak
MB Power Handling:	300W Continuous, 1200W Peak
HF Power Handling:	75W Continuous, 300W Peak
LF Sensitivity:	96 dB, 1W/1m
MB Sensitivity:	107 dB, 1W/1m
HF Sensitivity:	112 dB, 1W/1m
LF Impedance:	8 ohms (Nominal)
MB Impedance:	8 ohms (Nominal)
HF Impedance:	16 ohms (Nominal)
LF Transducer:	EVX180B 18" (457mm) Driver, 8 ohms
MB Transducer:	ND12A 12" (305mm) Driver, 8 ohms
HF Transducer:	ND6-16 3" (76mm) Diaphragm Comp. Driver, 16 ohms
Crossover Frequency <sup>3</sup> :	Use Recommended Parameters
Connectors:	Two Neutrik Speakon® NL8MPR Paralleled
Enclosure Material:	13-ply Birch plywood
Grille:	16 GA steel
Dim (H x W x D):	914 x 586 x 759 mm (36.0" x 23.1" x 29.9")
Net Weight:	88.8 kg (195 lbs)
Shipping Weight:	92.6 kg (204 lbs)
1 Eull Space measurement with a Dv39	0

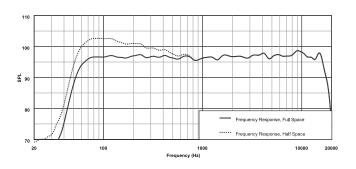
Full Space measurement with a Dx38 Controlle

<sup>&</sup>lt;sup>2</sup> Max Calculated SPL of MB Section <sup>3</sup> Download at www.electrovoice.com

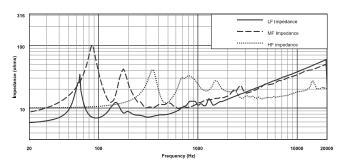


### Xi-1183A/64F Full Range Loudspeaker (3-Way)

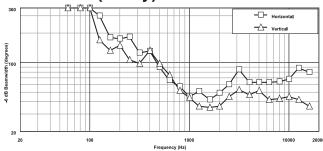
#### Frequency Response (Full & Half Space):



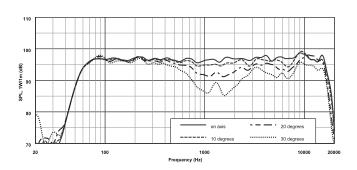
## Impedance:



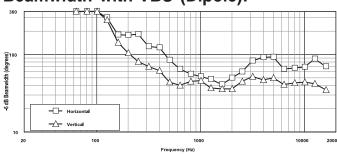
#### Beamwidth (3-Way):



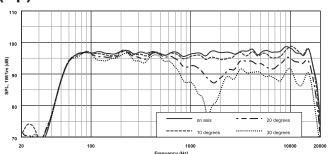
#### Horizontal Off Axis Frequency Response:



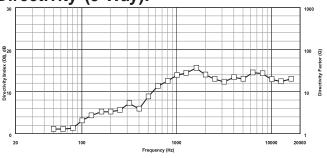
#### Beamwidth with VBS (Dipole):



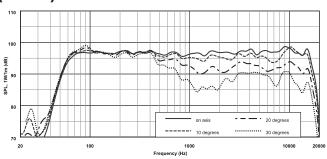
# **Vertical Off Axis Frequency Response (Up):**



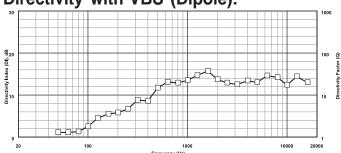
#### Directivity (3-Way):



# Vertical Off Axis Frequency Response (Down):

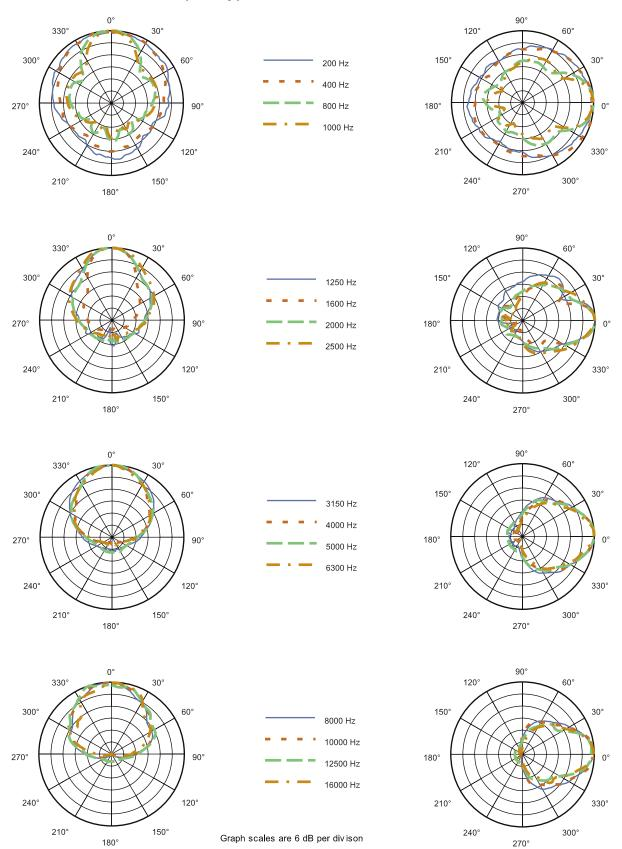


#### Directivity with VBS (Dipole):



#### Horizontal 1/3 Octave Polars (3-Way):

#### Vertical 1/3 Octave Polars (3-Way):

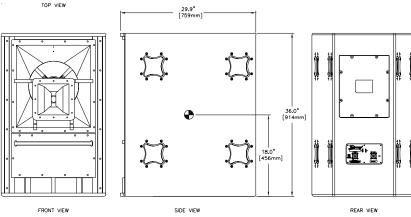


#### **Dimension Drawings:**

# = CENTER OF GRAVITY

#### Wiring/Connection Chart:

Triamp		
LF:	Pins 1 In Pins 2 Out	
MB:	Pins 3 In Pins 3 Out	
HF:	Pins 4 In Pins 4 Out	
Pins 2 In Connected to Pins 1 Out		



## **CAUTION**

This Xi Loudspeaker should be suspended overhead only in accordance with the procedures and limitations specified in the X-Array Xi Install Flying Manual and possible manual update notices. This system should be suspended with certified rigging hardware by an authorized rigging professional and in compliance with local, state, and federal overhead suspension ordinances.

#### Performance Match

• P3000 (RL) • CPS 2.8 Dx38 • P1200 (RL) • CPS 2.11

#### Xi-1183A/64F Part Numbers

- 1058-3417 Black
- 1058-3407 White

#### **Architectural & Engineering Specs:**

The loudspeaker system shall be a three-way tri-amp system. The system shall have an 18-inch, low-frequency loudspeaker with a nominal impedance of 8 ohms and a 4 inch aluminum voice coil. The low-frequency loudspeaker shall have a power handling capacity of 600 watts with a shaped pinknoise signal with a 6-dB crest factor for 8 hours (as per ANSI/EIA RS-426 A & AES 2-1984) The mid-bass loudspeaker shall be a fully horn loaded, 12-inch driver with a 2.5-inch voice coil and a nominal impedance of 8 ohms. The mid-bass driver shall have a power-handling capacity of 300 watts for 8 hours (as per ANSI/EIA RS-426 A & AES 2-1984). The high-frequency section shall be coaxially mounted in the mid-bass horn and shall employ a compression driver capable of handling 75 watts, 1,760to 20,000-Hz when pink noise of a 6-dB crest factor is applied for 2 hours (as per AES 2-1984 and ANSI S4.26-1984 standards). The loudspeaker shall be constructed of 18-mm, 13-ply birch and shall be trapezoidal in shape. The wedge angle shall be 18-degrees. The grille shall be constructed from 16 GA powder-coated steel backed by acoustically transparent fabric. The system shall be capable of very-high level operation with a band width of 46 to 19,000 Hz. The system dimensions shall be 586 mm (23.7 inches) wide by 914 mm (36.00 inches) high by 759 mm (29.88 inches) deep. The system shall employ flying hardware of a "track" style and two tracks on the enclosure top and two tracks on the enclosure bottom. Net weight shall be 88.8 kg (195 lbs).

The loudspeaker shall be the Electro-Voice® Xi-1183A/64.



12000 Portland Avenue South, Burnsville, MN 55337 Phone: 952/884-4051, Fax: 952/884-0043

www.electrovoice.com © Telex Communications, Inc. 5/2004 Part Number 38110-276 Rev. A

U.S.A. and Canada only. For customer orders, contact Customer Service at: 800/392-3497 Fax: 800/955-6831

Europe, Africa, and Middle East only. For customer orders, contact Customer Service at:

+ 49 9421-706 0 Fax: + 49 9421-706 265 Other International locations. For customer orders, contact Customer Service at:

+ 1 952 884-4051 Fax: + 1 952 736-4212 For warranty repair or service information, contact the Service Repair department at:

800/685-2606 For technical assistance, contact Technical Support at: 866/78AUDIO

Specifications subject to change without notice.